Presented by Bansi Jaising

SOPA INTERNATIONAL SOYA CONCLAVE $8\text{-}9^{\text{TH}}\text{ OCTOBER, }2022$ BRILLIANT CONVENTION CENTRE, INDORE.

October 12, 2022

CREATED BY BANSI JAISIN

Bansi Jaising

One year ago this time, HK's stock market was plummeting with escalating liquidity crisis of Evergrande, Chinese Real Estate developer. 12 months later we have seen major collapse of asset values. Nearly a third of all property loans are now classed as bad debts at 29.1pct up from 24.3 % at end of 2021 according to Citigroup.

Leading Handysize Owners are positioning themselves by replacing Older tonnage and smaller ships in their fleet with younger, larger ships. Continuation to grow the proportion of their Fleet mix with Supramax fleet and not order New Buildings for time being.

The BSI 58 Asia Index stood on 6/10 at \$16,871 (minus 89 points) but up 13 points since 30/9.

October 12, 202

CREATED BY BANSI JAISING

1

Bansi Jaising

Can we concentrate on the 'positives' of the Handysize?

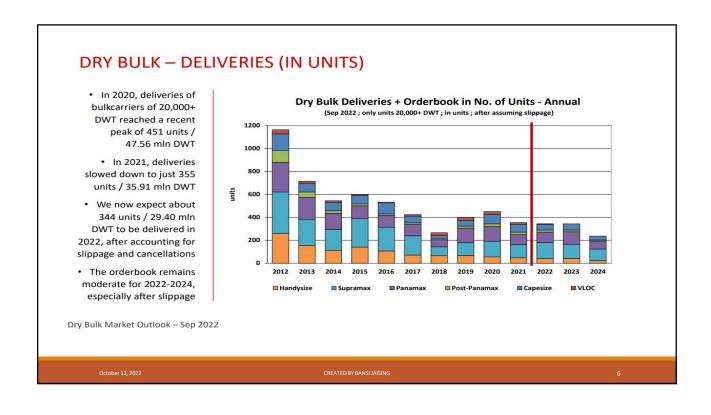
The Baltic Handy (38) index on 5/10 was 1996 (plus 131 from previous day). The Timecharter average earnings of this size stood at \$18,426 daily, a rise to shake away the Aug & Sept. earnings, as we enter the Q4 on a nice trotting pace.

In the Reverse Gear, Global Trade witnesses empty Containers.....Question to use Containers...

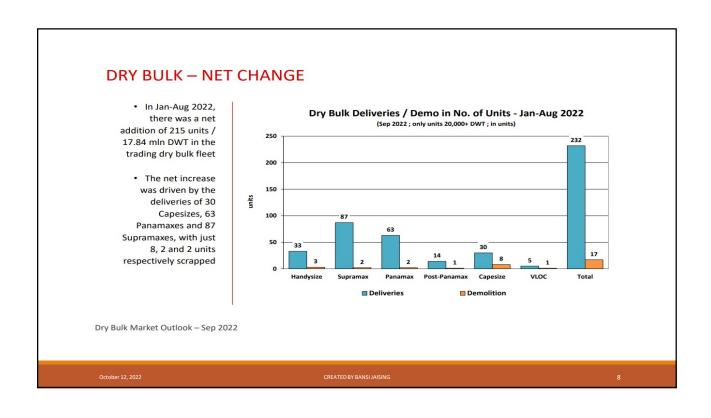
We have a super strong dollar ready to devour anything that comes its way. Inflation remains ready to burst, Staple industrial and food commodity prices are off the Charts, Central Banks are scratching their heads, as we head for the Coldest winter this year, we have ever faced. May be these are reasons the market is trotting instead of galloping. Let's look at the Glass 'Half Full'.

October 12, 2022 CREATED BY BANSI JAISING

DRY BULK - FLEET STRUCTURE · The trading dry bulk fleet (over 20,000 DWT) Dry Bulk Fleet By Size Sector - in No. of Units currently numbers (Sep 2022 ; only units 20,000+ DWT ; in units) about 10,967 units, as of Sep 2022 VLOC Capesize Handysize 262 Some 16% of trading 1.536 2.407 units - 1,798 - are Post-Panamax 628 Capesize/VLOC 6% · Another 28% of the fleet - 3,104 units - are Panamax/Post-Panamax · 33% of the fleet, or 3,658 units, are Supramax Supramaxes 2.476 3,658 · 22%, or 2,407 units, are Handysize Dry Bulk Market Outlook - Sep 2022







Baltic Exchange	e indices		
	Date		Change from 1st Jan 2022
Supramax Index	4th October, 22	1663	Minus 627 (-27.4%)
Supramax 58 Asia TC Avg.		17163	Minus 3994 (-18.9%)
Historical Data	2nd Jan'22	25188	
	1st Oct'22	18292	
Handysize Index	4th October, 22	1009	Minus 457 (-31.2%)
Baltic Handysize 38 TC Avg.		18,159	Minus 8225 (-31.2%)
Historical Data	2nd Jan'22	2217	
	1st Oct'22	1760	

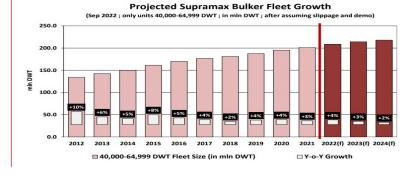
Bansi Jaising – Supramax Fleet Growth

SUPRAMAX BULKER - FLEET GROWTH

 In 2021, net fleet growth for Supramax bulkers of 40-65k DWT was +3% y-o-y

 Net fleet growth is expected to accelerate to around +4% in 2022 and then slow to around +3% in 2023

 Our fleet growth forecast for 2022-2024 is based on the current orderbook after assuming slippage and expected demolition



Dry Bulk Market Outlook – Sep 2022

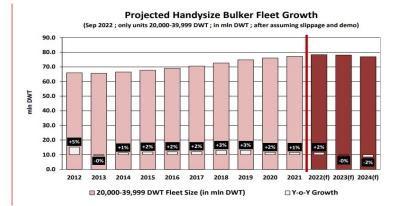
October 12, 202

LKEA LED BY BANSI JAISIN

10

HANDYSIZE BULKER - FLEET GROWTH

- In 2021, net fleet growth for Handysize bulkers of 20-40k DWT was +1% y-o-y
- Net fleet growth is expected to accelerate to around +2% in 2022 and then slow to around -0% in 2023
- Our fleet growth forecast for 2022-2024 is based on the current orderbook after assuming slippage and expected demolition

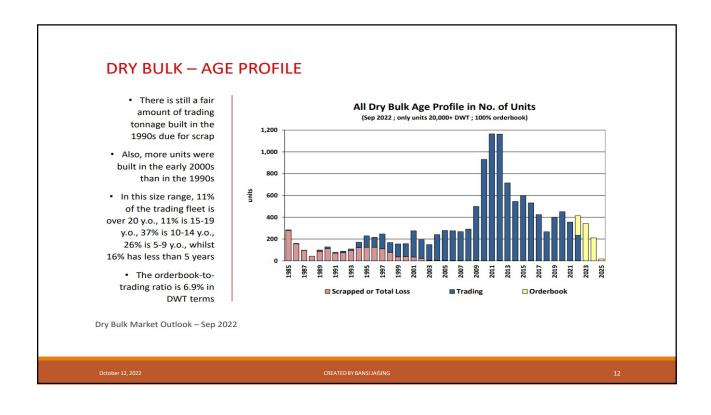


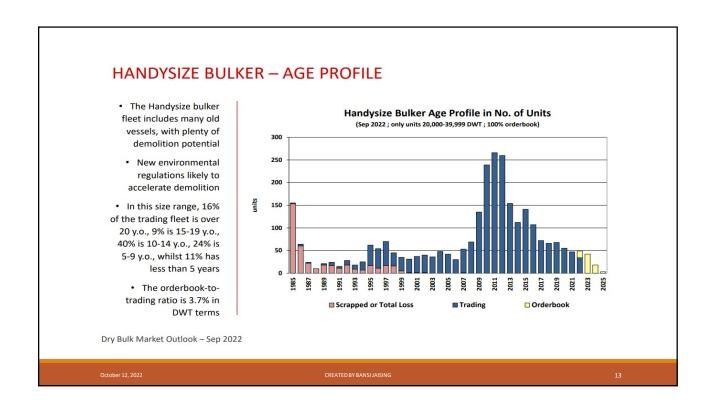
Dry Bulk Market Outlook - Sep 2022


October 12, 202

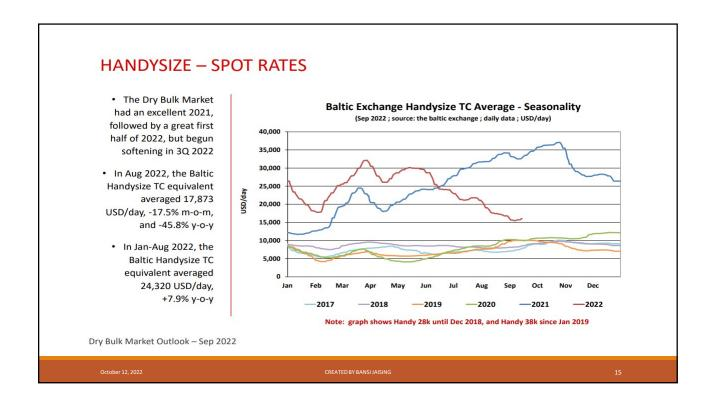
CREATED BY BANSI JAISING

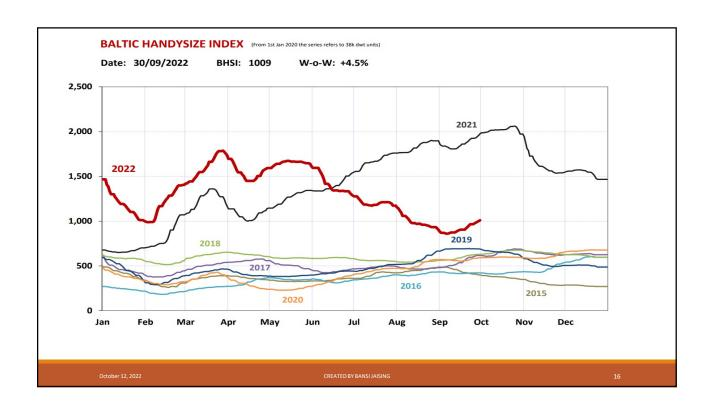
1:

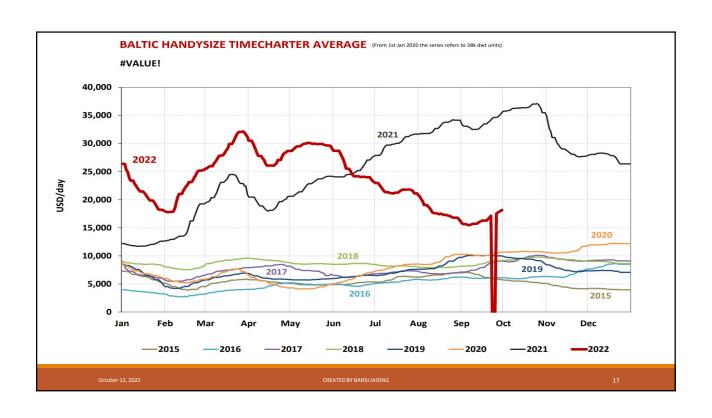


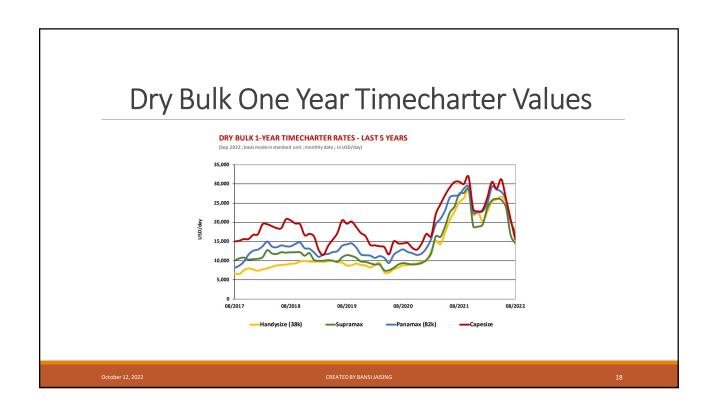










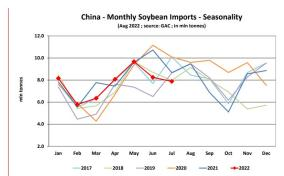




Soya Bean Imports by China in July / Aug, '22

SOYBEANS - IMPORTS

- In Jul 2022, Mainland China imported 7.9 mln tonnes of soybeans, -4.4% m-o-m, and -9.1% y-o-y
- Total soybean imports to China in the Jan-Jul period of 2022 were 54.2 mln tonnes, -6.0% from last year
 - Total soybean imports to China in 2021 were 96.5 mln tonnes, -3.8% y-o-y compared to 2020



October 12, 202

REATED BY BANSI JAISIN

Agriculture Commodity Prices – Sept'22

AGRICULTURAL	unit	23-Sep	16-Sep	w-o-w	у-о-у
Corn CBoT	usc/bu	676.75	677.25	-0.1%	+28.4%
Wheat CBoT	usc/bu	880.50	859.75	+2.4%	+24.2%
Soybeans CBoT	usc/bu	1,426	1,449	-1.6%	+11.0%
Sugar ICE N.11	usc/lb	18.28	17.88	+2.2%	-4.7%
Palm Oil Malaysia	usd/t	803.00	807.00	-0.5%	-25.9%

October 12, 2022

REATED BY BANSI JAISING

21

To end.....

* A Greek Shipowner was asked "How did you go Bankrupt? To which he replied : Two ways – First Gradually then Suddenly.*

*Ernst Hemingway said **The Sun also Rises**

October 12, 2022

CREATED BY BANSI JAISIN

22

Thank you for your patience!!

Bansi Jaising

Email: bansijaising@gmail.com

Mobile: +91.98198 71940

October 12, 2022

CREATED BY BANSI JAISING

23